

FireProtect 2 RB (Heat) Jeweller

Wireless heat detector. Featured with a built-in siren for alarm and event notification. It can operate as part of the Ajax security system and autonomously without a hub.



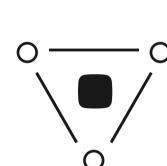


Find the detailed information on the device at:



support.ajax.systems/en/manuals/fireprotect-2-heat/

Key features



Advanced hardware and software

- 1. An interconnected alarm of all fire detectors at the facility in 20 seconds.
- 2. Built-in siren with a volume of 85 dB at a distance of 3 meters.
- 3. Ability to operate autonomously without an Ajax hub.
- 4. Up to 7 years on replaceable batteries.



Easy to install and configure

- 1. SmartBracket mounting panel with the ability to align the detector after installation.
- 2. Remote control and configuring via Ajax apps.
- 3. Pairing with the Ajax hub via QR code.

Operating principle




Two built-in thermistors are responsible for the reaction to temperature rise. Thermistors are located outside the detector for faster threat detection.

If the room temperature exceeds 64°C or increases at more than 10°C per minute, the detector recognizes this as a rapid temperature rise and raises the alarm.

Interconnected fire detectors alarms

The detector supports interconnected fire alarms. The feature activates built-in sirens of all Ajax fire detectors at the facility if at least one of them is triggered. In case of a fire, this allows alerting as many people as possible.

FireProtect 2 detectors have an improved interconnected fire alarm algorithm that activates all fire detectors' sirens within 20 seconds. The function is available only when the detectors operate with the hub.



Operation without a hub



FireProtect 2 detectors can be used without connecting to an Ajax hub. In this case, the detector notifies fire alarms with a built-in siren and LED indication but does not send a notification to the user's smartphone, Ajax Translator, or PRO Desktop.

Manual and automatic testing

FireProtect 2 regularly checks the status of batteries and built-in sensors. If a malfunction is detected, the hub will notify users and the monitoring station instantly. And the detector will turn on the light and sound alert by the built-in siren and LEDs. All detector states can be checked at any time in Ajax apps.

The detector supports manual testing mode. It is activated by pressing the device's front panel. The front panel has a mechanical button, which can be pressed either manually or with a floor mop. During the test, the built-in siren and testing of sensors are run. This allows the installer to test the device at any time and to demonstrate to the customer the light and sound indication of the detector for various types of alarms.

Autonomous operation

Detectors with replaceable batteries FireProtect 2 RB (Heat) can operate for up to 7 years with two pre-installed CR123A batteries. After their discharge, the batteries can be replaced with new ones.






Jeweller is a radio protocol for fast and reliable two-way communication between hubs and connected devices. The protocol provides a wireless radio communication range with FireProtect 2 up to 1700 meters. This communication range allows you to install detectors even on large-scale objects.

Jeweller is responsible for transmitting alarms and events. The radio protocol also provides an interconnected fire detectors alarm activation within 20 seconds in a system with any number of FireProtect 2. Thanks to Jeweller, users and the monitoring station can always see the current status of detectors in Ajax apps.

Quick pairing and installation



To install FireProtect 2, it is not necessary to disassemble the detector enclosure.

Replaceable or non-replaceable batteries are pre-installed, and the SmartBracket mount is removed from the detector without tools.

SmartBracket mounting panel has a degree of freedom of 90°. This allows the installer to align the position of the device after installation.

The detector connects to the Ajax security system in less than a minute. An installer needs to open the Ajax app, scan the QR code, and add the device to the room and security group.

Technical specifications

Communication with control panel or range extender

Jeweller communication technology

Frequency bands
866.0-866.5 MHz
868.0-868.6 MHz
868.7-869.2 MHz
905.0-926.5 MHz
915.85-926.5 MHz
921.0-922.0 MHz
Depends on the region of sales.

Maximum effective radiated power (ERP)
Up to 20 mW

Communication range up to 1,700 m Without obstacles.

Compatibility

Hub Plus
Hub 2 (2G)
Hub 2 (4G)
Hub 2 Plus
Hub Hybrid (2G)
Hub Hybrid (4G)

Range extenders
ReX
ReX 2

Detection of dangerous temperature

Sensitive element thermistor

According to the requirements for temperature detectors of A1 class of EN 54-5 and BS 5446-2 standards.

High temperature Alarm at temperatures above 64°C

Rapid temperature rise Alarm

when the temperature rises more than 10°C in 1 minute or less

Additional features

In-built siren
volume 85 dB (at a
distance of 3 meters)

Interconnected fire detectors alarms
All fire detectors in the system turn on built-in sirens if at least one of the detectors registers an alarm.

The interconnected alarm is activated after no more than 20 seconds.

LED indication
green is a power indication
Lights up once every 56
seconds.

yellow is an indication of malfunctions

Lights up when malfunctions are detected. For example, in the case of discharged batteries, contamination of the smoke chamber, or end of the service life.

red is an indication of fire alarms

Lights up when the detector detects a fire alarm.

Button on the front panel of the detector

In normal mode, when pressed, it starts the smoke chamber test.

In the event of an alarm or malfunction, the pressing turns off the detector sound notification.

Anti-sabotage protection	Protection against spoofing device authentication	Power supply	2 × CR123A battery Up to 7 years of battery life.
	Detection of communication failure within 15 minutes The time to detect communication loss depends on the number of undelivered data packages setting (specified in the Jeweller or Jeweller/Fibra settings). The polling interval is fixed at 300 seconds.		
Enclosure and installation	Dimensions TBC Weight TBC Operating temperature range from 0°C to +50°C Operating humidity up to 80%	Complete set	FireProtect 2 RB (Heat) Jeweller SmartBracket mounting panel Installation kit 2 × CR123A batteries Pre-installed Quick Start Guide
	Protection class IP20 Colours Black White		